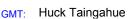


MONTHLY MEMBERSHIP PROGRESS REPORT

District 202 J

Results as of: 11/30/2014

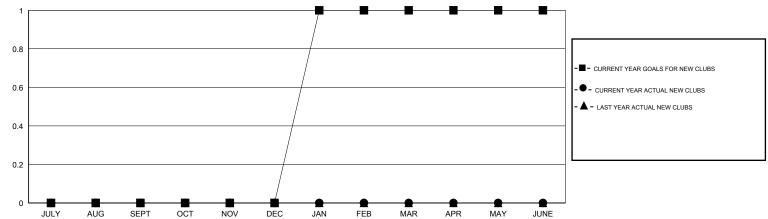


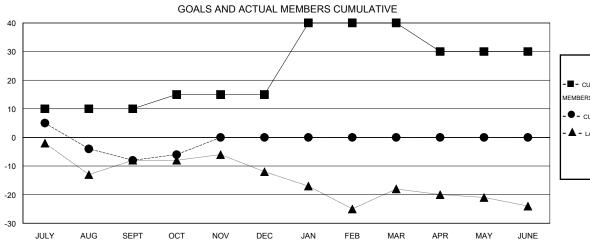
LOCATION NEW ZEALAND

 $\mathsf{GMT}\;\mathsf{CA}\;7$

Clubs					Members				
RESULTS FOR 2014-2015					RESULTS FOR 2014-2015				
QUARTER	NEW CLUB GOAL	NEW CLUBS	DROPPED CLUBS	NET GAIN/LOSS	QUARTER	NEW MEMBER GOAL	CHARTER AND NEW MEMBERS ADDED	DROPPED MEMBERS	NET GAIN/LOSS
JULY/AUG/SEPT	0	0	0	0	JULY/AUG/SEPT	10	22	30	-8
OCT/NOV/DEC	0	0	0	0	OCT/NOV/DEC	5	24	16	8
JAN/FEB/MAR	1	0	0	0	JAN/FEB/MAR	25	0	0	0
APR/MAY/JUNE	0	0	0	0	APR/MAY/JUNE	-10	0	0	0

GOALS AND ACTUAL NEW CLUBS CUMULATIVE





■ - CURRENT YEAR GOALS FOR NEW IEMBERS

- CURRENT YEAR ACTUAL MEMBERS

- ▲ - LAST YEAR ACTUAL MEMBERS

DROPPED CLUBS: 0	
DROPPED MEMBERS	
DECEASED	7
CLUB CANCELLED	0
OTHER	39
TOTAL	46

23 CLUBS OF 39 ADDED 1 OR MORE	GENDER DISTRIBUTION			
NEW MEMBERS	MALE	991 (77.42%)		
	FEMALE	289 (22.58%)		

CLICK HERE FOR HEALTH

ASSESSMENT DATA

FAMILY UNIT MEMBERS

HEAD OF HOUSEHOLD

HEAD OF HOUSEHOLD 27
NON-HEAD OF HOUSEHOLD 27

54